ThinkPad × X280 Setup Guide

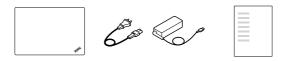


For Barcode Position Only

Printed in China
PN: SPXXXXXXXX

Unpack

Standard items



Optional accessories

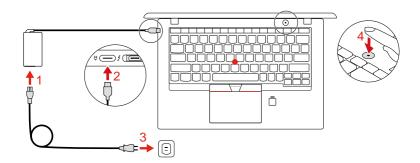


ThinkPad Ethernet Extension Adapter Lenovo HDMI to VGA Adapter * Gen 2 *



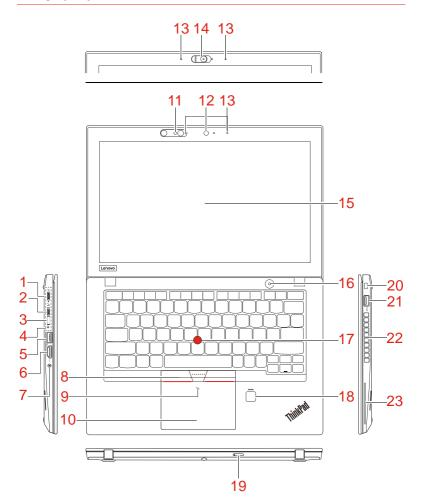
* Available on some models

Initial setup



E-manual





[English]

- USB-C[™] connector
- 3. Ethernet extension connector Gen 2
- 5. USB 3.1 connector Gen 1
- 7. Audio connector
- 9. NFC mark *
- 11. Infrared camera *
- 13. Microphones
- 15. Multi-touch screen ★
- 17. TrackPoint pointing stick
- Nano-SIM-card and microSDcard slot
- 21. Always On USB 3.1 connector Gen 1
- 23. Smart-card slot *
- * Available on some models

- USB-C connector (Thunderbolt™ 3 compatible)
- 4. Docking-station connector
- 6. HDMI™ connector
- 8. TrackPoint® buttons
- 10. Trackpad
- Conventional camera (available on models with the infrared camera) *
- Conventional camera with camera shutter ★
- 16. Power button
- 18. Fingerprint reader *
- 20. Mini security-lock slot
- 22. Fan louvers

Customer Replacement Units (CRUs)

- · ac power adapter
- Power cord
- · Base cover assembly
- M.2 solid-state drive
- Keyboard
- * Wireless WAN card
 - •Wireless LAN card
 - Nano-SIM-card and microSD-card tray
- * For selected models
 Refer to the *User Guide* for CRU definition.

Compliance with the EU Radio Equipment Directive

The following applies to models with a radio device.

Hereby, Lenovo (Singapore) Pte. Ltd., declares that the radio equipment type ThinkPad X280 is in compliance with Directive 2014/53/EU.

For further information about EU regulatory compliance, refer to the *Safety and Warranty Guide* that comes with your computer.

Second Edition (December 2019) © Copyright Lenovo 2019.

LIMITED AND RESTRICTED RIGHTS NOTICE: If data or software is delivered pursuant to a General Services Administration "GSA" contract, use, reproduction, or disclosure is subject to restrictions set forth in Contract No. GS-35F-05925.

Reduce | Reuse | Recycle

