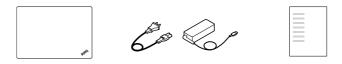
ThinkPad_{® T480s}

Setup Guide



Unpack

Standard items

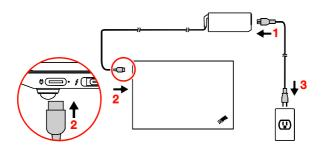


Optional accessories



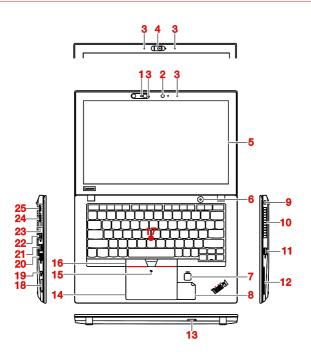
* Available on some models

Initial setup





Overview



[English]

- 1. Infrared camera *
- 3. Microphones
- 5. Screen (multi-touch or nontouch)
- 7. Fingerprint reader *
- 9. Security-lock slot
- 11. USB 3.1 connector Gen 1
- 13. Nano-SIM-card tray
- 15. NFC mark for black model *
- 17. TrackPoint pointing stick
- 19. Audio connector
- 21. Always On USB 3.1 connector Gen 1
- 23. Docking-station connector
- 25. USB-C™ connector
- * Available on some models

- 2. Conventional camera (available on models with infrared camera)
- 4. Conventional camera with camera shutter *
- 6. Power button
- NFC label for silver model * 8.
- Fan louvers
- 12. Smart-card slot *
- 14. Trackpad
- 16. TrackPoint® buttons
- 18. SD-card slot
- HDMI™ connector 20.
- 22. Ethernet connector
- USB-C™ connector 24. (Thunderbolt™ 3 compatible)

Compliance with the EU Radio Equipment Directive

The following applies to models with a radio device.

Hereby, Lenovo (Singapore) Pte. Ltd., declares that the radio equipment type ThinkPad T480s is in compliance with Directive 2014/53/EU.

For further information about EU regulatory compliance, refer to the Safety and Warranty Guide that comes with your computer.

Second Edition (February 2018)

LIMITED AND RESTRICTED RIGHTS NOTICE: If data or software is delivered pursuant to a General Services Administration "GSA" contract, use, reproduction, or disclosure is subject to restrictions set forth in Contract No. GS-35F-05925. Reduce | Reuse | Recycle

